

Results are Unofficial - Source Info: results.texas-election.com

#### **Governor of Texas:**

4,420,160 - 54.84%

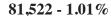
3,527,748 - 43.77%




(R) Greg Abbott (Incumbent)



(D) Beto O'Rourke





(L) Mark Tippetts

(G) Delilah Barrios

#### **Lieutenant Governor of Texas**

2nd highest Exec. in the state; presides over Senate





(R) Dan Patrick (Incumbent Seeking 3rd term)



(D) Mike Collier

221,247 - 2.77%

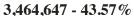


(L) Shanna Steele

#### **Attorney General of Texas**

The top lawyer in Texas

4,255,226-53.51%





(R) Ken Paxton (Incumbent, seeking 3rd term)



(D) Rochelle Garza (from Brownsville)





(L) Mark AsH

#### **Agriculture Commissioner**

Supports farmers, regulates fuel pumps, & administers school lunches

4,462,627-56.41%

3,448,2708 - 43.59%



(R) Sid Miller (Incumbent Seeking 3rd term)



(D) Susan Hays

#### **Land Commissioner**

Manages 13 million acres of state land, administers disaster recovery funds, contributes to public school funding, and has administrative control of The Alamo

4,446,573-56.24%

3,325,429 - 42.06%







(D) Jay Kleberg

132,370 - 1.67%



(G) Alfred Molison

### **Railroad Commissioner**

Regulates the oil and gas industry. Members of the three-person board are elected statewide; one seat is up for election this year

4,384,175-55.45%

3,199,191 - 40.46%

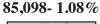


(R) Wayne Christian (Incumbent)



(D) Luke Warford

238,446 - 3.02%





(L) Jaime Andrés Díez



(G) Hunter Crow

#### Comptroller

Responsible for collecting taxes, overseeing the state treasury, and forecasting the amount of money available to legislators for the state's two-year budget

4,478,659 - 56.48%

3,239,920 - 40.86%



(R) Glenn Hegar (Incumbent)



(D) Janet T. Dudding

211,211 - 2.66%



(L) V. Alonzo Echevarria-Garza

#### **U.S. House District 15**

Candidates in the Congressional District serve two-year terms. I've included a map of District 15 that changed after the 2020 redistricting cycle.

80.869 - 53.35%



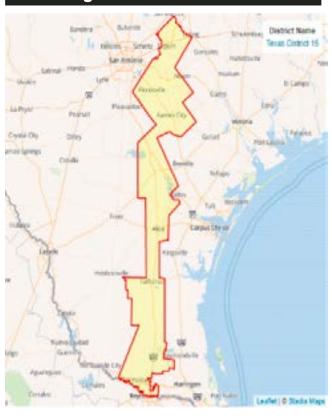
(R) Monica De La Cruz

67.913 - 44.80%



(D) Michelle Vallejo

#### **NEW Congressional District 15**



2,808 - 1.85%



(L) Ross Lynn Leone

# The Texas House of Representatives is composed of 150 members, each elected for a two-year term.

#### **Texas House District 31**

Candidates in the Congressional District serve two-year terms. I've included a map of District 15 that changed after the 2020 redistricting cycle.

34,698 - 71.27%



(R) Ryan Guillen (Incumbent)

13,990 - 28.73%



(D) Martha M. Gutierrez

#### **Texas House District 35**

15,543-64.16%



(R) Oscar Rosa

8,683 - 35.84%



(D) Oscar Longoria (Incumbent)

#### **Texas House District 36**



(D) Sergio Muñoz, Jr. (Incumbent)

#### **Texas House District 39**

#### 10,378 - 35.33%



(R) Jimmie Garcia

#### 18,997 - 67.67%



(D) Armando "Mando"

Martinez
(Incumbent)

#### **Texas House District 41**

16,867 - 43.06%

22,300 - 56.94%



(R) John "Doc" Robert Guerra



(D) Bobby Guerra

#### **Texas House District 40**



(D) Terry Canales (Incumbent)

The Texas Senate is composed of 31 members who represent 31 separate geographical districts in the state.

Each member serves a four-year term

#### **Texas Senate District 20**

70.446 - 40.85%



(R) Westley Wright

101,989 - 59.15%



(D) Juan "Chuy"
Hinojosa
(Incumbent)

#### **Texas Senate District 27**

87,291 - 49.84%



(R) Adam Hinojosa

87,860 - 50.16%



(D) Morgan LaMantia

## **Coming Up...**

The 88th Legislative Session will begin on January 10, 2023.